









Worktop - 800 m3/h

120cm Black glass satin finishing & Black anodized satin aluminium profiles

Touch control LED ambient light Metallic grease filter, removable and washable Combined regenerable Carbon.Zeo filter (optional) REMOTE CONTROL INCLUDED Brushless Motor

Configurations



R 77 793

_____90cm______ 120cm ______90cm_

R 80 053



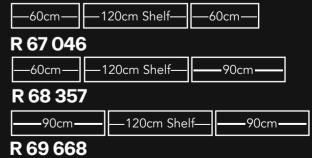


Wall - 500 m3/h

120cm Aluminium finishing black matt & Smoked tempered glass

Touch control Metallic grease filter, removable and washable Combined Carbon.Zeo filter, regenable Dynamic Light (2700K - 5600K) Brushless Motor Extendable and retractable tempered smoked glass visor Multi-Air technology

Configurations



spazio



Island - 600 m3/h <u>180cm Black</u> or Stainless Steel

LED lighting Dimmerable led lighting Circle.Tech technology with Carbon.Zeo Filters Smoked glass shelves Equipped with power outlets and USB ports Several accessories and additional functionalities available: ladle hanger, spices shelf, tablet holder, and plants growing kit

R 67 171



falmec Lavante

Tempered glass Perimeter suction LED lighting Metallic grease filter, removable and washable Remote control included Diffuse illumination Circle.Tech technology with Carbon.Zeo Filters Dynamic LED Light (2700K - 5600K) Up/Down lift system with eight adjustment Lower frame in Scotch Brite stainless steel (AISI 304) Including charcoal filter

Island - 600 m3/h 120cm White Glass R 66 109

falmec Zenith

NRS technology for a quieter kitchen Electronic control LED lighting, removable and washable Including charcoal filter Including remote control Diffuse illumination

Island - 800 m3/h 180cm Stainless Steel







falmec Brera

Worktop - 800 m3/h

89cm Gunmetal

Metallic grease filter, removable and washable Residual heat indicators Recall function Keep warm function (44°) "Touch slider" control Automatic pot detection Automatic cut-off timer (for each cooking zone) Timer / minute minder Safety switch-off / safety lock function Double Bridge Function Chef function Brushless Motor Automode 4 cooking areas with Flex Surface technology Motorized flap system Power level management from 2.8kW to 7.4kW





falmec Air Wall

Wall - 800 m3/h

120cm Black glass satin finishing & Black anodized satin aluminium profiles

REMOTE CONTROL INCLUDED Metallic grease filter, removable and washable Combined regenerable Carbon.Zeo filter (optional) Diffuse illumination Dimmable lighting Brushless Motor Dialogue system with auto mode

R 57 342



falmec Downdraft



Scotch brite stainless steel (AISI 304) Tempered glass Perimeter suction Touch control + 24 h function LED lighting Includingl remote control Including charcoal filter



THE KITCHEN STUDIO

R 51 951

Inc. VAT

Please scan for updated catalogue on our Google Drive



Island - 450 m3/h 67cm WHITE CERAMIC

lonising system for air purification Perimeter suction Touch control + leaf sensor LED lighting Top filter, removable and washable Combined Carbon.Zeo filter, regenable



sophie solution

Island - 600 m3/h 54cm Antique Brass

LED ambient light LED lighting Metallic grease filter, removable and washable Including remote control Perimeter suction with tempered glass panel Rotary Switch Circle.Tech technology with Carbon.Zeo Filters Including charcoal filter



111



falmec Dama



Island - 600 m3/h 60cm Painted Copper

LED ambient light & LED lighting Metallic grease filter, removable and washable Combined Carbon.Zeo filter, regenable Perimeter suction with tempered glass panel Rotary Switch Circle.Tech technology with Carbon.Zeo Filters Dialogue system





Н

falmec Light

Electronic control Combined Carbon.Zeo filter, regenable Remote control included Brushless Motor

Aluminium finishing black matt

Smoked tempered glass Multi-air technology Ultra slim body Including charcoal filter

Island - 500 m3/h 180cm Matt Black

R 44 615



^{falmec} Twister



Island - 450 m3/h 45cm Titanium

Alluminium structure tinanium finishing E.ion® technology for air purification Perimeter suction with tempered glass LED lighting Top filter, removable and washable Touch control + leaf sensor Combined and regenerable Carbon.Zeo filter





falmec



LED ambient light & LED lighting Metallic grease filter, removable and washable Perimeter suction with tempered glass panel Rotary Switch Circle.Tech technology with Carbon.Zeo Filters

Circle. Iech technology with Carbon.Zeo Filters Dialogue system with auto mode

THE KITCHEN STUDIO



Please scan for updated catalogue on our Google Drive



falmec Rubik



Island - 450 m3/h 120cm Stainless Steel

Glass Ionising system for air purification Perimeter suction Touch control + leaf sensor LED lighting Including charcoal filter





falmec NUVOIA

Cieling - 1000 m3/h 140cm Stainless Steel

Motors and control under roof motor 1000 m3/h (NEW MOTOR) 4 speed electronic control + remote control Filters Lighting Neon Lamps 2x58W Total connected load Ducting diameter

R 37 135



falmec Stella





Scotch brite stainless steel (AISI 304) Perimeter suction Electronic control Remote control included Dynamic LED Light (2700K - 5600K) Including charcoal filter

R 35 070



falmec Prestige

Wall - 800 m3/h 65cm White

u.

Stainless steel AISI 304 Motor 800 m3/h included Shaped tempered glass Removable and washable top filter LED light Charcoal filters included 65 White



65 Black

R 29 967



^{falmec} Zeus Pro

Wall - 1000 m3/h 120cm Stainless Steel

Scotch brite stainless steel (AISI 304) Electronic control LED lighting Possible to duct wall mounted from rear Oil collector Professional Baffle Filters Including charcoal filter



allelle

Sécè de como de



falmec MOVE

Integrated - 800 m3/h


90cm Stainless steel with WHITE OR BLACK GLASS

Sliding door Electronic control Metallic grease filter, removable and washable Optional glass shelf Dimmable lighting Dynamic Light (2700K - 5600K)









Integrated - 800 m3/h Stainless Steel

REMOTE CONTROL INCLUDED Scotch brite stainless steel (AISI 304) Perimeter suction Electronic control Metallic grease filter, removable and washable Charcoal filter included Dynamic LED Light (2700K - 5600K) Including charcoal filter ^{50cm} **R 10 909** Inc. VAT

70cm

R 11 416



falmec Virgola Black

Integrated - 600 m3/h 90cm Black

Tempered turning glass Electronic control Dynamic LED Light (2700K - 5600K) Scotch brite stainless steel No-Drop patented anti-condensation system Anti-condensation no-drop filter in technopolymer Including charcoal filter

R 10 431



falmec COMO GOLD SINK





Inner corners radius 12 mm 200 mm bowl depth Fixing kit included Perimeter overflow Falmec seamless drainage system Anti-noise fiber Bowl depth 200 mm Ext dimension 540 x 440 mm Bowl dimension 500 x 400 mm










Cut-out diameter 35 mm

Finishing Chrome

Type of control None









1 mm regular thickness Inner corners radius 12 mm 200 mm bowl depth Fixing kit included Perimeter overflow Falmec seamless drainage system Anti-noise fiber Bowl depth 200 mm Ext dimension 540 x 440 mm Bowl dimension 500 x 400 mm



R 13 998





Cut-out diameter 35 mm

Finishing Chrome

Type of control None









900mm AURORA WALL EXTRACTOR 800m3/h extraction Colour changing light - up to 9 colours





QUASAR WALL EXTRACTOR800m3/h extraction900mm1200mmR 6 641R10 903



ARTEMIDE WALL EXTRACTOR

450m3/h extraction 600mm § R 6 641

900mm R 6 936



600mm GHOST WALL EXTRACTOR 700m3/h extraction

R 20 086



670mm MIRABILIA SQUARE PLATINUM WALL EXTRACTOR 800m3/h extraction R 18 100



970mm MIRABILIA SQUARE STRIPES WALL EXTRACTOR 800m3/h extraction





850mm MIRABILIA SQUARE ISLAND WITH ALPHABET GLASS 800m3/h extraction

R 20 714



850mm MIRABILIA ROUND ISLAND WITH ZEBRA 800m3/h extraction R 19 248



970mm MAIA SQUARE WALL EXTRACTOR 800m3/h extraction R 21 172



670mm MIRABILIA SQUARE WALL WITH ALPHABET GLASS 800m3/h extraction R 12 037



670mm MIRABILIA ROUND WALL WITH ZEBRA GLASS 800m3/h extraction R 18 100



670mm MIRABILIA PHARO ROUND WALL 800m3/h extraction R 18 100 inc.Vat



670mm MIRABILIA ROUND WALL WITH MANHATTAN GLASS 800m3/h extraction **R 18 100**



900mm BUTTERFLY ISLAND EXTRACTOR 800m3/h extraction | ONLY IN WHITE R 34 701





670mm MIRABILIA ROUND WALL WITH MARGHERITA GLASS 800m3/h extraction R 18 100 Inc.Vat



850mm MIRABILIA ROUND ISLAND WITH MANHATTAN GLASS 800m3/h extraction R 36 236 inc.Vat



850mm MIRABILIA ROUND ISLAND WITH COMETA GLASS 800m3/h extraction **R 36 236**

inc.Vat



1200mm DOWNDRAFT with remote 800m3/h extraction BLACK ONLY





750mm PRESTIGE ISLAND EXTRACTOR 800m3/h extraction WHITE **R 40 993**



inc.Vat

900mm DIAMANTE WALL EXTRACTOR with remote 800m3/h extraction R 16 473 inc.Vat



900mm DOWNDRAFT with remote 800m3/h extraction BLACK ONLY

R 41 775



600mm ALTAIR ISLAND EXTRACTOR 800m3/h extraction

R 16 924



1200mm MASTER WALL EXTRACTOR 600m3/h extraction



THE KITCHEN STUDIO

JHB | CAPE TOWN | DURBAN | TANZANIA | GHANA

www.kitchenstudio.com | info@kitchenstudio.com | 0860 788 346